CLC Series 7" Cylindrical Recessed

LM79

LM80

RECESSED MOUNT LIGHTING







PROJECT INFORMATION

Project Name

Catalog No.

Date

DESCRIPTION

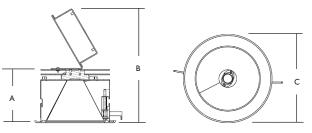
The ActiveLED® CLC Series 7" Cylindrical Recessed Can Light is designed to give clean even light in any indoor space. Made of fabricated solid aluminum with an IP66 rating, this fixture could also be used in certain protected outdoor spaces including canopies and soffits.


Applications include: Hallways, Offices, Board Rooms, and Reception Areas.



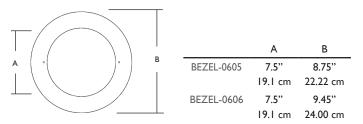
CLC07 with Bezel (Bezel Sold Separately)

DIMENSIONS





ACCESSORIES / MOUNTING OPTIONS



BEZEL-07 (Bezel Sold Separately)

LIGHT OUTPUT	WATTS	LUMENS per WATT	LIGHT COLOR (CCT)
2,678 Im	25.7 w	104 Im/vv	5,000 к



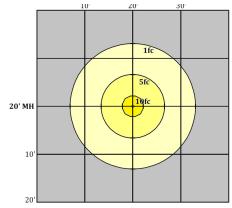


NOTE: Lighting Facts shown for CLC07, 24W only.

FEATURES

- ActiveREST[™] Dimming Technology Depending on the LED Driver used, the fixture may be automatically dimmed when full light levels are not required. EXAMPLE - Dimming level 40 equates to less than 9% of actual watts being consumed.
- ThermalDRAW[™] Cooling Technology Patented cooling technology ensures LED components will equal or exceed warranty.
- LightSpace® Lighting Controls Depending on the LED Driver used, the fixture is capable of being programmed and controlled either individually or as part of a lighting zone via remote sensors, switches or building management system (BMS).
- Warranty 10 Year Warranty on LED elements, fixture housing, and LED Driver. See page 2 for additional warranty information.

PHOTOMETRICS



PERFORMANCE DATA

AMBIENT TEMPERATURES	0 HOURS	45,000 HOURS	90,000 HOURS
77°F (25°C)	1.00	0.99	0.99
104°F (40°C)	1.00	0.98	0.96
131°F (55°C)	1.00	0.96	0.92
140°F (60°C)	1.00	0.95	0.90

Projected Lumen Maintenance (TM-21)

NOTE: Calculated using data collected according to LM-80 lumen maintenance on the LED package.

NOTE: Photometrics shown for CLC07, 24W only. Contact company for photometrics on other sizes.

Dimensions

LISTINGS AND TESTS

GENERAL SPECIFICATIONS

In	put Voltage	Dependant on LED Driver	LED Optics	IP51 rated, precision extruded aluminum
In	put Power	08, 14, 26, or 38 Input Watts 06, 12, 24, or 36 LED Watts		reflector/heat sink, thermally bonded LEDs, borosilicate glass lens w/silicone sealing. Patented thermal management mounting
D	river	Integral or remote driver with aluminum		system
		housing, integral heatsink	CCT	2700K, 3000K, 3500K, 4000K, or 5000K
0	perating Temperature	-58° F to 149° F (-50° C to 65° C)	Housing	Fabricated aluminum 0.90 thickness for heat
Lu	umen Lifetime	L90/90K Hrs @ 60° C (90,000 Hrs with 90% Luminous Flux)	sinking parts, e	sinking parts, electroplated galvanized steel for cylinder,stainless steel hardware
		,	Finish	Powder coated after fabrication

7.5" Diameter x 12.5" Total Height x 6" can height (19.1 x 31.8 x 15.2 cm)

cUL listed, CE, suitable for damp locations. RoHS compliant. IP51 Rated optical assembly. LM-79 and LM-80 info available. Conforms to FCC Part 15.19 Subpart B Class A. Made in USA - ARRA Compliant. DLC does not list Down Lights.

WARRANTY

Ten (10) Year Warranty - LEDs, Fixture, and Driver shall conform to its published specifications under normal usage and operating conditions including "no light loss" of more than 10% at the end of the period. LEDs will produce at least 90% of their initial light output with no color shift after 90,000 hours of operation.

FIXTURE ORDERING INFORMATION

Example: CLC071-C-50R12

CLC07					
Style	Voltage	Mount	ССТ	Watts	Options
CLC07	U - 100-277 VAC, 50/60 Hz	C - Ceiling Recessed	50 - 5,000K	R06	Р
7" Cylindrical Can	I - 100/120 VAC, Single Voltage 60 Hz	D - Damp Proof Ceiling Recessed	40 - 4,000K	6W LED, 8W Max	Pigtail, 6' AC Whip
	2 - 277 VAC, Single Voltage 60 Hz	P - Pendant Mount	35 - 3,500K	R 2 12W LED, 14W Max	
	3 - 100 VAC, Single Voltage 60 Hz	S - Surface / Rafter Mount	30 - 3,000K	R24	
	4 - 208 VAC, Single Voltage 60 Hz	🕶 - Wall Mount	27 - 2,700K	24W LED, 26W Max	
	5 - 240 VAC, Single Voltage 50 Hz	¹ Requires remote driver. Consult factory.		R36	
	N - None ¹ E - 45/48 VDC Driver ²	² No AC Support.		36W LED, 38W Max	

BEZEL ORDERING INFORMATION Example: BEZEL-07-05AWH

BEZEL-07	-		
Style	Size	Diffuser	Color
BEZEL-07	05 - 8.75" 0/D	A - Prismatic	BK - Black, BR - Brown, BZ - Bronze,
7" Can Light Bezel	06 - 9.45" O/D	B - Translucent	CG - Charcoal, SL - Silver, WH - White, X - Cust
		F - Clear Low-Fe Glass	

N - No Diffuser



© 2016 ActiveLED, a division of Ringdale Industries®, Inc.. Because of continued product improvements, ActiveLED reserves the right to change specifications without notice. Ringdale®, ActiveLED®, ActiveLED Logo, and LightSPACE® are registered trademarks of Ringdale, Inc.